

論文 / 著書情報
Article / Book Information

Title	Collective phase description of oscillatory convection
Authors	Yoji Kawamura, Hiroya Nakao
Citation	Chaos: An Interdisciplinary Journal of Nonlinear Science, Vol. 23, No. 4, pp. 043129
Pub. date	2013, 12
URL	http://dx.doi.org/10.1063/1.4837775
Copyright	Copyright 2013 American Institute of Physics. This article may be downloaded for personal use only. Any other use requires prior permission of the author and the American Institute of Physics. The following article appeared in Chaos: An Interdisciplinary Journal of Nonlinear Science, Vol. 23, No. 4, pp. 043129 and may be found at http://dx.doi.org/10.1063/1.4837775 .

Collective phase description of oscillatory convection

Yoji Kawamura^{1,a)} and Hiroya Nakao²

¹*Institute for Research on Earth Evolution, Japan Agency for Marine-Earth Science and Technology, Yokohama 236-0001, Japan*

²*Department of Mechanical and Environmental Informatics, Tokyo Institute of Technology, Tokyo 152-8552, Japan*

(Received 18 August 2013; accepted 19 November 2013; published online 6 December 2013)

We formulate a theory for the collective phase description of oscillatory convection in Hele-Shaw cells. It enables us to describe the dynamics of the oscillatory convection by a single degree of freedom which we call the collective phase. The theory can be considered as a phase reduction method for limit-cycle solutions in infinite-dimensional dynamical systems, namely, stable time-periodic solutions to partial differential equations, representing the oscillatory convection. We derive the phase sensitivity function, which quantifies the phase response of the oscillatory convection to weak perturbations applied at each spatial point, and analyze the phase synchronization between two weakly coupled Hele-Shaw cells exhibiting oscillatory convection on the basis of the derived phase equations. © 2013 AIP Publishing LLC. [<http://dx.doi.org/10.1063/1.4837775>]

Self-sustained oscillations and synchronization phenomena are ubiquitous in nonlinear dynamical systems, e.g., in biological, chemical, electrical, mechanical, neural, and optical systems. In many cases, each oscillatory unit is described by an ordinary differential equation with a stable limit-cycle orbit, and the phase description method^{1,2} has been successfully applied to analyze weakly coupled limit-cycle oscillators. Synchronization of oscillatory spatiotemporal dynamics has also been observed in fluid systems and is potentially important in various geophysical problems. The oscillatory spatiotemporal dynamics is generally described by limit cycles of partial differential equations with an infinite-dimensional state space, but the phase description method has not been fully developed for such systems. In this paper, as the first step toward theoretical understanding of the synchronization phenomena in fluid systems, we formulate a phase description method for oscillatory convection in a Hele-Shaw cell. Using the method, we analyze the phase synchronization of the oscillatory convection between a pair of Hele-Shaw cells.

I. INTRODUCTION

Synchronization of oscillatory dynamics is ubiquitously observed in real-world systems.^{1–3} In the theoretical analysis, each oscillatory unit is typically described by a finite-dimensional ordinary differential equation possessing a stable limit-cycle orbit, i.e., a limit-cycle oscillator. Systems of coupled limit-cycle oscillators have been extensively investigated and shown to exhibit various kinds of intriguing collective dynamics. In the analysis of weakly coupled limit-cycle oscillators, the phase description method^{1,2} for the

limit-cycle oscillator has been successfully used. It enables us to describe the dynamics of a limit-cycle oscillator by a single phase variable, which facilitates detailed theoretical analysis of the synchronization dynamics of weakly coupled limit-cycle oscillators.

Spatially extended nonlinear dynamical systems can exhibit oscillatory spatiotemporal patterns, such as the oscillatory thermal convection in fluid systems and the spiral waves in reaction-diffusion systems,^{4,5} and synchronization phenomena between oscillatory spatiotemporal patterns have also attracted considerable attention recently.^{6–11,49} In this case, the oscillatory spatiotemporal pattern corresponds to a stable limit-cycle solution of a partial differential equation, whose state space is infinite-dimensional. Therefore, the conventional phase reduction method for ordinary limit-cycle oscillators can not be applied to the spatially extended systems.

In fluid systems, several experimental and numerical studies on the synchronization of oscillatory spatiotemporal patterns have been conducted, which are mainly motivated by the synchronization phenomena observed in geophysical fluid dynamics. For example, experimental investigations on the synchronization of convection flows have been performed in both periodic and chaotic regimes in a pair of thermally coupled rotating baroclinic annulus systems.^{12,13} Numerical studies on the synchronization of spatiotemporal chaos have also been conducted in a pair of quasi-two-dimensional channel models¹⁴ and in a pair of Hele-Shaw cells.¹⁵

In this paper, as the first step toward theoretical understanding of the synchronization phenomena in fluid systems, we analyze oscillatory thermal convection in the Hele-Shaw cell.¹⁵ The Hele-Shaw cell is a rectangular cavity in which the gap between two vertical walls is much smaller than the other two spatial dimensions. We chose this system, because the oscillatory convection in the Hele-Shaw cell has been

^{a)}Electronic address: ykawamura@jamstec.go.jp

widely studied and it provides a simple model for the convection flow in porous media, which is motivated by geophysical applications (see Refs. 15, 16, and also references therein). We focus on the stable time-periodic oscillatory convection, i.e., the limit-cycle solution of the system, and formulate a theory for the phase description of the limit cycle. The theory enables us to describe the dynamics of the oscillatory convection by a single degree of freedom which we call the collective phase.⁵⁰ On the basis of our theory, we analyze the phase synchronization of between two weakly coupled Hele-Shaw cells exhibiting oscillatory convection.

This paper is organized as follows. In Sec. II, we formulate a theory for the collective phase description of oscillatory Hele-Shaw convection. In Sec. III, we illustrate our theory using numerical simulations of the oscillatory convection. Concluding remarks are given in Sec. IV.

II. PHASE DESCRIPTION OF OSCILLATORY HELE-SHAW CONVECTION

In this section, we formulate a theory for the collective phase description of oscillatory Hele-Shaw convection. The theory can be considered as an extension of our phase reduction method for the nonlinear Fokker-Planck equation²⁰ to an equation for oscillatory convection.

A. Dimensionless form of governing equations

The dynamics of the temperature field $T(x, y, t)$ in the Hele-Shaw cell is described by the following dimensionless form (see Ref. 15 and also references therein):

$$\frac{\partial}{\partial t} T(x, y, t) = \nabla^2 T + J(\psi, T), \quad (1)$$

where the Laplacian and Jacobian are, respectively, given by

$$\nabla^2 T = \left(\frac{\partial^2}{\partial x^2} + \frac{\partial^2}{\partial y^2} \right) T, \quad (2)$$

$$J(\psi, T) = \frac{\partial \psi}{\partial x} \frac{\partial T}{\partial y} - \frac{\partial \psi}{\partial y} \frac{\partial T}{\partial x}. \quad (3)$$

The first and second terms on the right-hand side of Eq. (1) represent diffusion and advection, respectively. The stream function $\psi(x, y, t)$ is determined from the temperature field $T(x, y, t)$ as follows:

$$\nabla^2 \psi(x, y, t) = -\text{Ra} \frac{\partial T}{\partial x}, \quad (4)$$

where Ra is the Rayleigh number. The stream function also provides the fluid velocity field, i.e.,

$$\mathbf{v}(x, y, t) = \left(\frac{\partial \psi}{\partial y}, -\frac{\partial \psi}{\partial x} \right). \quad (5)$$

The system is defined in the unit square: $x \in [0, 1]$ and $y \in [0, 1]$. The boundary conditions for the temperature field $T(x, y, t)$ are given by

$$\frac{\partial T(x, y, t)}{\partial x} \Big|_{x=0} = \frac{\partial T(x, y, t)}{\partial x} \Big|_{x=1} = 0, \quad (6)$$

$$T(x, y, t)|_{y=0} = 1, \quad T(x, y, t)|_{y=1} = 0, \quad (7)$$

where the temperature at the bottom ($y = 0$) is higher than at the top ($y = 1$). The stream function $\psi(x, y, t)$ satisfies the Dirichlet zero boundary condition on both x and y , i.e.,

$$\psi(x, y, t)|_{x=0} = \psi(x, y, t)|_{x=1} = 0, \quad (8)$$

$$\psi(x, y, t)|_{y=0} = \psi(x, y, t)|_{y=1} = 0. \quad (9)$$

Owing to this set of boundary conditions given by Eqs. (6), (7) and Eqs. (8), (9), the system does not possess spatial translational symmetry.

B. Variational components of the temperature field

To simplify the boundary conditions in Eq. (7), we consider the following variational component $X(x, y, t)$ of the temperature field $T(x, y, t)$:

$$T(x, y, t) = (1 - y) + X(x, y, t). \quad (10)$$

Inserting Eq. (10) into Eq. (1) and Eq. (4), we derive

$$\frac{\partial}{\partial t} X(x, y, t) = \nabla^2 X + J(\psi, X) - \frac{\partial \psi}{\partial x}, \quad (11)$$

and

$$\nabla^2 \psi(x, y, t) = -\text{Ra} \frac{\partial X}{\partial x}. \quad (12)$$

Applying Eq. (10) to Eqs. (6) and (7), we obtain the following boundary conditions for $X(x, y, t)$:

$$\frac{\partial X(x, y, t)}{\partial x} \Big|_{x=0} = \frac{\partial X(x, y, t)}{\partial x} \Big|_{x=1} = 0, \quad (13)$$

$$X(x, y, t)|_{y=0} = X(x, y, t)|_{y=1} = 0. \quad (14)$$

That is, the field $X(x, y, t)$ satisfies the Neumann zero boundary condition on x and the Dirichlet zero boundary condition on y .

In the derivation below, it should be noted that Eq. (12) can also be written in the following form:

$$\psi(x, y, t) = \int_0^1 dx' \int_0^1 dy' G(x, y, x', y') \frac{\partial}{\partial x'} X(x', y', t), \quad (15)$$

where the Green's function $G(x, y, x', y')$ is the solution to

$$\nabla^2 G(x, y, x', y') = -\text{Ra} \delta(x - x') \delta(y - y'), \quad (16)$$

under the Dirichlet zero boundary condition on both x and y . In the following two subsections, we analyze the dynamical equation (11) using Eq. (12) or Eq. (15), under the boundary conditions given by Eqs. (13), (14) and Eqs. (8), (9).

C. Time-periodic solution and its Floquet-type system

In general, a stable time-periodic solution to Eq. (11), which represents oscillatory convection in the Hele-Shaw cell, can be described by

$$X(x, y, t) = X_0(x, y, \Theta(t)), \quad \dot{\Theta}(t) = \Omega, \quad (17)$$

where Θ and Ω are the collective phase and collective frequency, respectively.⁵¹ The time-periodic solution $X_0(x, y, \Theta)$ has the 2π -periodicity with respect to Θ , i.e., $X_0(x, y, \Theta + 2\pi) = X_0(x, y, \Theta)$. Inserting Eq. (17) into Eqs. (11) and (12), we find that $X_0(x, y, \Theta)$ satisfies

$$\Omega \frac{\partial}{\partial \Theta} X_0(x, y, \Theta) = \nabla^2 X_0 + J(\psi_0, X_0) - \frac{\partial \psi_0}{\partial x}, \quad (18)$$

where

$$\nabla^2 \psi_0(x, y, \Theta) = -\text{Ra} \frac{\partial X_0}{\partial x}. \quad (19)$$

Let $u(x, y, \Theta, t)$ represent a small disturbance to the time-periodic solution $X_0(x, y, \Theta)$ and consider a slightly perturbed solution

$$X(x, y, t) = X_0(x, y, \Theta(t)) + u(x, y, \Theta(t), t). \quad (20)$$

Equation (11) is then linearized with respect to $u(x, y, \Theta, t)$ as follows:

$$\frac{\partial}{\partial t} u(x, y, \Theta, t) = \mathcal{L}(x, y, \Theta) u(x, y, \Theta, t). \quad (21)$$

Here, the linear operator $\mathcal{L}(x, y, \Theta)$ is explicitly given by

$$\mathcal{L}(x, y, \Theta) u(x, y, \Theta) = \left[L(x, y, \Theta) - \Omega \frac{\partial}{\partial \Theta} \right] u(x, y, \Theta), \quad (22)$$

where

$$L(x, y, \Theta) u(x, y, \Theta) = \nabla^2 u + J(\psi_0, u) + J(\psi_u, X_0) - \frac{\partial \psi_u}{\partial x}. \quad (23)$$

Similarly to the time-periodic solution $X_0(x, y, \Theta)$, the function $u(x, y, \Theta)$ satisfies the Neumann zero boundary condition on x and the Dirichlet zero boundary condition on y . In Eq. (23), the function $\psi_u(x, y, \Theta)$ is the solution to

$$\nabla^2 \psi_u(x, y, \Theta) = -\text{Ra} \frac{\partial u}{\partial x}, \quad (24)$$

under the Dirichlet zero boundary condition on both x and y . Note that $\mathcal{L}(x, y, \Theta)$ is periodic in time through Θ , and therefore, Eq. (21) is a Floquet-type system with a periodic linear operator.

The phase reduction method simplifies the dynamics of the system by projecting it onto the phase direction along the limit cycle of the oscillatory Hele-Shaw convection. For this purpose, we introduce the adjoint operator $\mathcal{L}^*(x, y, \Theta)$ of the linearized operator $\mathcal{L}(x, y, \Theta)$ around the time-periodic

solution $X_0(x, y, \Theta)$ and its zero eigenfunction $U_0^*(x, y, \Theta)$. Defining the inner product of two functions as

$$\begin{aligned} & \llbracket u^*(x, y, \Theta), u(x, y, \Theta) \rrbracket \\ &= \frac{1}{2\pi} \int_0^{2\pi} d\Theta \int_0^1 dx \int_0^1 dy u^*(x, y, \Theta) u(x, y, \Theta), \end{aligned} \quad (25)$$

we introduce the adjoint operator of the linear operator $\mathcal{L}(x, y, \Theta)$ by

$$\begin{aligned} & \llbracket u^*(x, y, \Theta), \mathcal{L}(x, y, \Theta) u(x, y, \Theta) \rrbracket \\ &= \llbracket \mathcal{L}^*(x, y, \Theta) u^*(x, y, \Theta), u(x, y, \Theta) \rrbracket. \end{aligned} \quad (26)$$

By partial integration, the adjoint operator $\mathcal{L}^*(x, y, \Theta)$ is explicitly given by

$$\mathcal{L}^*(x, y, \Theta) u^*(x, y, \Theta) = \left[L^*(x, y, \Theta) + \Omega \frac{\partial}{\partial \Theta} \right] u^*(x, y, \Theta), \quad (27)$$

where

$$\begin{aligned} L^*(x, y, \Theta) u^*(x, y, \Theta) &= \nabla^2 u^* + \frac{\partial}{\partial x} \left[u^* \frac{\partial \psi_0}{\partial y} \right] - \frac{\partial}{\partial y} \left[u^* \frac{\partial \psi_0}{\partial x} \right] \\ &\quad + \frac{\partial}{\partial x} [\psi_{u,x}^* - \psi_{u,y}^*]. \end{aligned} \quad (28)$$

The function $u^*(x, y, \Theta)$ also satisfies the Neumann zero boundary condition on x and the Dirichlet zero boundary condition on y . In Eq. (28), the two functions, $\psi_{u,x}^*(x, y, \Theta)$ and $\psi_{u,y}^*(x, y, \Theta)$, are the solutions to

$$\nabla^2 \psi_{u,x}^*(x, y, \Theta) = -\text{Ra} \frac{\partial}{\partial x} \left[u^* \left(\frac{\partial X_0}{\partial y} - 1 \right) \right], \quad (29)$$

$$\nabla^2 \psi_{u,y}^*(x, y, \Theta) = -\text{Ra} \frac{\partial}{\partial y} \left[u^* \frac{\partial X_0}{\partial x} \right], \quad (30)$$

under the Dirichlet zero boundary condition on both x and y , respectively. Details of the derivation of the adjoint operator $\mathcal{L}^*(x, y, \Theta)$ are given in Appendix A.

D. Floquet zero eigenfunctions

In the calculation below, we use the Floquet eigenfunctions associated with the zero eigenvalue, i.e.,

$$\mathcal{L}(x, y, \Theta) U_0(x, y, \Theta) = \left[L(x, y, \Theta) - \Omega \frac{\partial}{\partial \Theta} \right] U_0(x, y, \Theta) = 0, \quad (31)$$

$$\mathcal{L}^*(x, y, \Theta) U_0^*(x, y, \Theta) = \left[L^*(x, y, \Theta) + \Omega \frac{\partial}{\partial \Theta} \right] U_0^*(x, y, \Theta) = 0. \quad (32)$$

Note that the right zero eigenfunction $U_0(x, y, \Theta)$ can be chosen as

$$U_0(x, y, \Theta) = \frac{\partial}{\partial \Theta} X_0(x, y, \Theta), \quad (33)$$

which is confirmed by differentiating Eq. (18) with respect to Θ . Using the inner product (25) with the right zero eigenfunction (33), the left zero eigenfunction $U_0^*(x, y, \Theta)$ is normalized as

$$\begin{aligned} & \llbracket U_0^*(x, y, \Theta), U_0(x, y, \Theta) \rrbracket \\ &= \frac{1}{2\pi} \int_0^{2\pi} d\Theta \int_0^1 dx \int_0^1 dy U_0^*(x, y, \Theta) U_0(x, y, \Theta) = 1. \end{aligned} \quad (34)$$

Here, we note that the following equation holds (see also Refs. 20 and 22):

$$\begin{aligned} & \frac{\partial}{\partial \Theta} \left[\int_0^1 dx \int_0^1 dy U_0^*(x, y, \Theta) U_0(x, y, \Theta) \right] \\ &= \int_0^1 dx \int_0^1 dy \left[U_0^*(x, y, \Theta) \frac{\partial}{\partial \Theta} U_0(x, y, \Theta) \right. \\ & \quad \left. + U_0(x, y, \Theta) \frac{\partial}{\partial \Theta} U_0^*(x, y, \Theta) \right] \\ &= \frac{1}{\Omega} \int_0^1 dx \int_0^1 dy [U_0^*(x, y, \Theta) L(x, y, \Theta) U_0(x, y, \Theta) \\ & \quad - U_0(x, y, \Theta) L^*(x, y, \Theta) U_0^*(x, y, \Theta)] = 0. \end{aligned} \quad (35)$$

Therefore, it turns out that the following normalization condition is satisfied independently for each value of Θ :

$$\int_0^1 dx \int_0^1 dy U_0^*(x, y, \Theta) U_0(x, y, \Theta) = 1. \quad (36)$$

In the following two subsections, using the time-periodic solution and its Floquet zero eigenfunctions, we formulate a theory for the collective phase description of oscillatory Hele-Shaw convection.

E. Oscillatory convection with weak perturbations

In this subsection, we consider a single Hele-Shaw cell exhibiting oscillatory convection with a weak perturbation to the temperature field as described by the following equation:

$$\frac{\partial}{\partial t} X(x, y, t) = \nabla^2 X + J(\psi, X) - \frac{\partial \psi}{\partial x} + \epsilon p(x, y, t). \quad (37)$$

The weak perturbation is denoted by $\epsilon p(x, y, t)$. Here, we assume that the perturbed solution is always near the limit-cycle orbit. Using the idea of phase reduction,² we can derive a phase equation from the perturbed equation (37). Namely, we project the dynamics of the perturbed equation (37) onto the unperturbed solution as

$$\begin{aligned} \dot{\Theta}(t) &= \int_0^1 dx \int_0^1 dy U_0^*(x, y, \Theta) \frac{\partial}{\partial t} X(x, y, t) \\ &\simeq \Omega + \epsilon \int_0^1 dx \int_0^1 dy U_0^*(x, y, \Theta) p(x, y, t), \end{aligned} \quad (38)$$

where we approximated $X(x, y, t)$ by the unperturbed solution $X_0(x, y, \Theta)$ and used the fact that

$$\begin{aligned} & \int_0^1 dx \int_0^1 dy U_0^*(x, y, \Theta) \frac{\partial}{\partial t} X_0(x, y, \Theta) \\ &= \Omega \int_0^1 dx \int_0^1 dy U_0^*(x, y, \Theta) U_0(x, y, \Theta) = \Omega. \end{aligned} \quad (39)$$

Therefore, the phase equation describing the oscillatory Hele-Shaw convection with a weak perturbation is approximately obtained in the following form:

$$\dot{\Theta}(t) = \Omega + \epsilon \int_0^1 dx \int_0^1 dy Z(x, y, \Theta) p(x, y, t), \quad (40)$$

where the *phase sensitivity function* is defined as

$$Z(x, y, \Theta) = U_0^*(x, y, \Theta). \quad (41)$$

It should be noted that Eq. (40) corresponds to a phase equation that is derived for a perturbed limit-cycle oscillator described by a finite-dimensional dynamical system (see Refs. 1, 2, and 22–26). In particular, the phase variable $\Theta(t)$ depends only on time. However, reflecting the aspects of an infinite-dimensional dynamical system, the phase sensitivity function $Z(x, y, \Theta)$ of the oscillatory Hele-Shaw convection possesses infinitely many components that are continuously parameterized by the two variables, i.e., x and y .

Here, we describe a numerical method for obtaining the left zero eigenfunction (i.e., the phase sensitivity function). From Eq. (32), the phase sensitivity function $Z(x, y, \Theta)$ satisfies

$$\Omega \frac{\partial}{\partial \Theta} Z(x, y, \Theta) = -L^*(x, y, \Theta) Z(x, y, \Theta), \quad (42)$$

which can be transformed into

$$\frac{\partial}{\partial s} Z(x, y, -\Omega s) = L^*(x, y, -\Omega s) Z(x, y, -\Omega s), \quad (43)$$

where $\Theta = -\Omega s$. To numerically calculate the eigenfunction associated with the zero eigenvalue (i.e., the phase sensitivity function), it is convenient to evolve Eq. (43) with the normalization condition (36). Because the limit-cycle solution is linearly stable and therefore the eigenvalues of all other eigenfunctions have negative real parts, the functional components corresponding to non-zero eigenvalues eventually decay and the solution converges to the phase sensitivity function with the zero eigenvalue. For ordinary differential equations, this method is called the adjoint method.^{22–26} In Refs. 20 and 21, we used a similar method for partial differential equations.

F. Weakly coupled Hele-Shaw cells exhibiting oscillatory convection

In this subsection, we consider weakly coupled Hele-Shaw cells exhibiting oscillatory convection described by the following equation:¹⁵

$$\frac{\partial}{\partial t} X_\sigma(x, y, t) = \nabla^2 X_\sigma + J(\psi_\sigma, X_\sigma) - \frac{\partial \psi_\sigma}{\partial x} + \epsilon(X_\tau - X_\sigma), \quad (44)$$

for $(\sigma, \tau) = (1, 2)$ or $(2, 1)$, where the stream function of each system is determined by

$$\nabla^2 \psi_\sigma(x, y, t) = -\text{Ra} \frac{\partial X_\sigma}{\partial x}. \quad (45)$$

Two identical Hele-Shaw cells exhibiting oscillatory convection are mutually coupled through corresponding temperatures at each spatial point,⁵² where the coupling parameter is denoted by ϵ . Here, we assume that unperturbed oscillatory Hele-Shaw convection is a stable time-periodic solution and that the coupling between the two Hele-Shaw cells is sufficiently weak. Under this assumption, as in the preceding subsection, we can obtain a phase equation from Eq. (44) as follows:

$$\begin{aligned} \dot{\Theta}_\sigma(t) = \Omega + \epsilon \int_0^1 dx \int_0^1 dy Z(x, y, \Theta_\sigma) \\ \times (X_0(x, y, \Theta_\tau) - X_0(x, y, \Theta_\sigma)). \end{aligned} \quad (46)$$

Applying the averaging method² to Eq. (46), we can derive the following phase equation:

$$\dot{\Theta}_\sigma(t) = \Omega + \epsilon \Gamma(\Theta_\sigma - \Theta_\tau), \quad (47)$$

where the *phase coupling function* is given by

$$\begin{aligned} \Gamma(\Theta) = \frac{1}{2\pi} \int_0^{2\pi} d\lambda \int_0^1 dx \int_0^1 dy Z(x, y, \lambda + \Theta) \\ \times (X_0(x, y, \lambda) - X_0(x, y, \lambda + \Theta)). \end{aligned} \quad (48)$$

The phase coupling function depends only on the phase difference, and the type of coupling (e.g., in-phase or anti-phase) is determined by the anti-symmetric component of the phase coupling function,² i.e.,

$$\Gamma_a(\Theta) = \Gamma(\Theta) - \Gamma(-\Theta). \quad (49)$$

Finally, we note that the form of Eq. (47) is the same as that of the phase equation which is derived from weakly coupled limit-cycle oscillators described by finite-dimensional dynamical systems (see Ref. 2). That is, two coupled systems of oscillatory convection can be reduced to coupled phase oscillators, similarly to the case of ordinary limit-cycle oscillators.

III. NUMERICAL ANALYSIS OF OSCILLATORY HELE-SHAW CONVECTION

In this section, using numerical simulations of oscillatory Hele-Shaw convection, we illustrate the theory developed in the preceding section.

A. Spectral transform and order parameters

In visualizing the limit-cycle oscillation of the spatio-temporal field variable, it is convenient to use the spectral representation of the field variable $X(x, y, t)$. Considering the boundary conditions of $X(x, y, t)$, i.e., Eqs. (13) and (14), we introduce the following spectral transform:

$$H_{jk}(t) = \int_0^1 dx \int_0^1 dy X(x, y, t) \cos(\pi j x) \sin(\pi k y), \quad (50)$$

for $j = 0, 1, 2, \dots$ and $k = 1, 2, \dots$. In visualizing the limit-cycle orbit in the infinite-dimensional state space, we project the time-periodic solution $X_0(x, y, \Theta)$ onto the H_{11} - H_{22} plane as

$$H_{11}(\Theta) = \int_0^1 dx \int_0^1 dy X_0(x, y, \Theta) \cos(\pi x) \sin(\pi y), \quad (51)$$

$$H_{22}(\Theta) = \int_0^1 dx \int_0^1 dy X_0(x, y, \Theta) \cos(2\pi x) \sin(2\pi y), \quad (52)$$

which can be considered as a pair of order parameters quantifying the variations in the first and second long-wavelength spectral components of the field variable.

B. Time-periodic solution and phase sensitivity function

In this subsection, we first consider a single Hele-Shaw cell exhibiting oscillatory convection described by the partial differential equation (11). We use the pseudospectral method in numerical simulations, which is a standard numerical method in computational fluid dynamics that integrates the dynamical equation in the spectral representation while calculating the nonlinear terms in the real-space representation (see, e.g., Refs. 27 and 28 for pseudospectral methods). The field variables are decomposed using a sine expansion with 128 modes for the Dirichlet zero boundary condition and a cosine expansion with 128 modes for the Neumann zero boundary condition. The initial values were chosen so that the system exhibits single-cellular (i.e., one vortex) oscillatory convection.⁵³ The Rayleigh number was fixed to $\text{Ra} = 480$, giving a collective frequency of $\Omega \simeq 622$.

Figure 1 shows the limit-cycle orbit projected onto the H_{11} - H_{22} plane obtained from our numerical simulations of the dynamical equation (11). Snapshots of the time-periodic solution $X_0(x, y, \Theta)$ and other associated functions, i.e., $T_0(x, y, \Theta) = (1 - y) + X_0(x, y, \Theta)$, $\psi_0(x, y, \Theta)$, $U_0(x, y, \Theta)$,

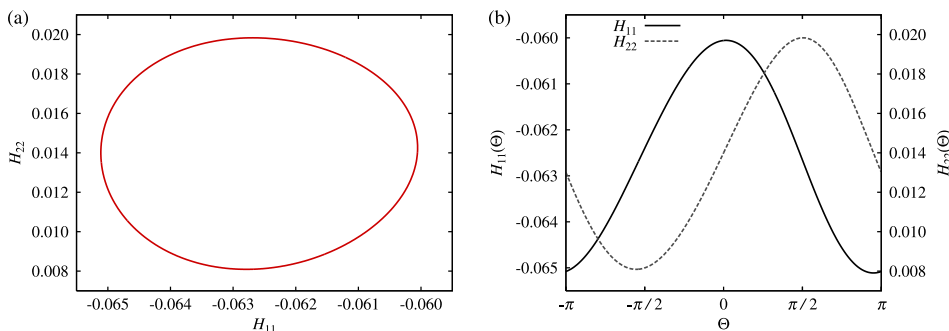
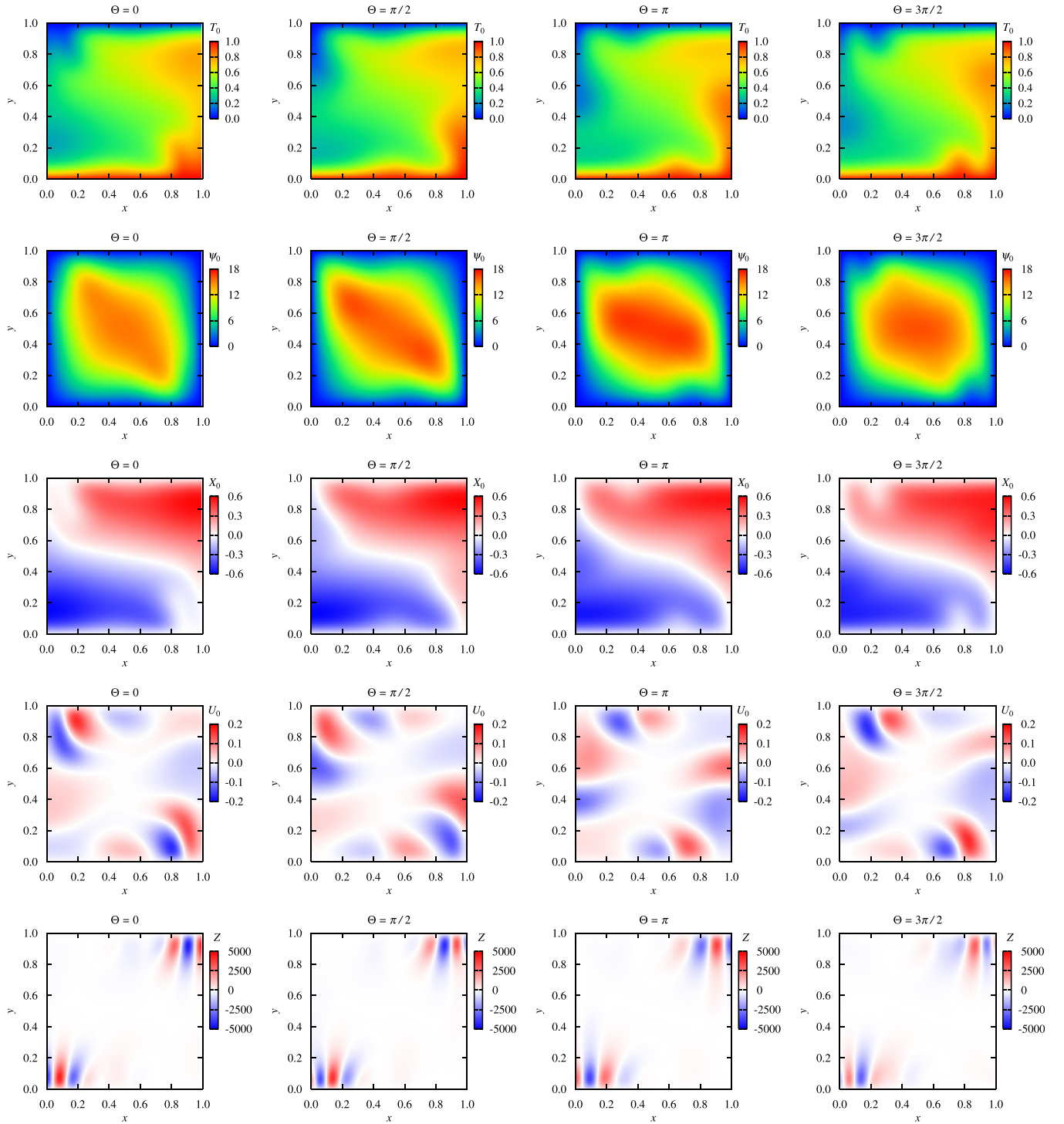


FIG. 1. (a) Limit-cycle orbit projected onto the H_{11} - H_{22} plane. (b) Wave forms of $H_{11}(\Theta)$ and $H_{22}(\Theta)$. The Rayleigh number is $\text{Ra} = 480$, and then the collective frequency is $\Omega \simeq 622$.

FIG. 2. Snapshots of $T_0(x, y, \Theta)$, $\psi_0(x, y, \Theta)$, $X_0(x, y, \Theta)$, $U_0(x, y, \Theta)$, and $Z(x, y, \Theta)$ for $\Theta = 0, \pi/2, \pi, 3\pi/2$.

and $Z(x, y, \Theta)$, are shown in Fig. 2. The phase sensitivity function $Z(x, y, \Theta)$ was obtained using the numerical method explained in Sec. II E for the spectral representation of Eq. (43). The typical shapes of both the time-periodic solution $X_0(x, y, \Theta)$ and the phase sensitivity function $Z(x, y, \Theta)$ with respect to Θ are shown in Fig. 3.

Here, we note that in this case, the phase sensitivity function $Z(x, y, \Theta)$ possesses a special property.⁵⁴ Namely, for each Θ , similarly to the time-periodic solution $X_0(x, y, \Theta)$, the phase sensitivity function $Z(x, y, \Theta)$ is anti-symmetric with respect to the center of the system:

$$X_0(-x_\delta, -y_\delta, \Theta) = -X_0(x_\delta, y_\delta, \Theta), \quad (53)$$

$$Z(-x_\delta, -y_\delta, \Theta) = -Z(x_\delta, y_\delta, \Theta), \quad (54)$$

where $x_\delta = x - 1/2$ and $y_\delta = y - 1/2$. Therefore, the phase sensitivity function is equal to zero at the central point, i.e., $Z(x = 1/2, y = 1/2, \Theta) = 0$. In addition, the spatial integral of the phase sensitivity function also becomes zero:

$$\int_0^1 dx \int_0^1 dy Z(x, y, \Theta) = 0. \quad (55)$$

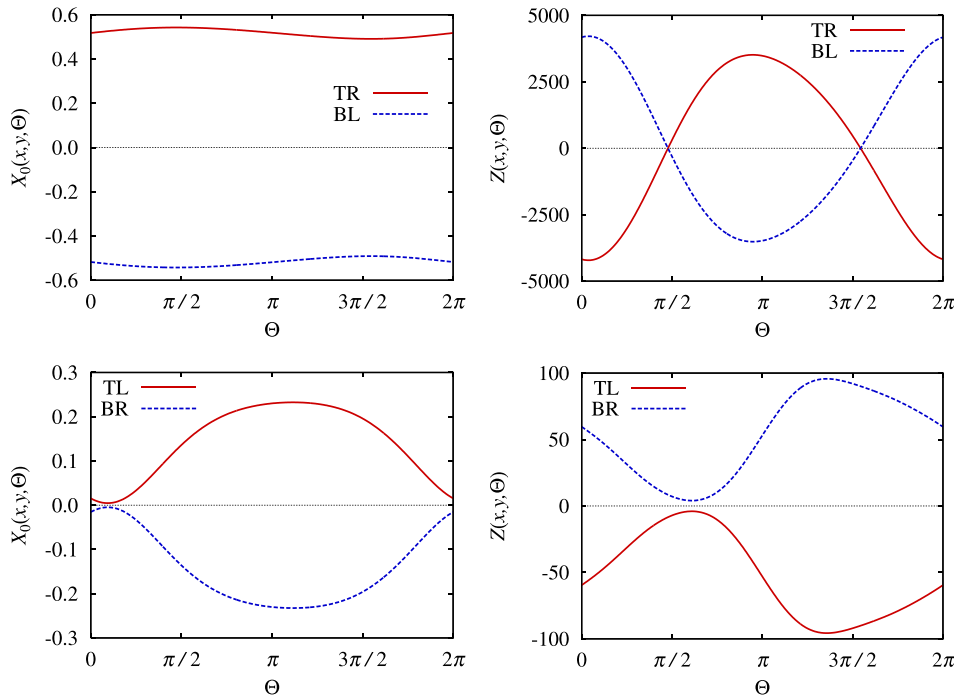


FIG. 3. Typical shapes of both $X_0(x, y, \Theta)$ and $Z(x, y, \Theta)$ with respect to Θ at $(x, y) = (0.9, 0.9)$ [Top-Right (TR)], $(0.1, 0.1)$ [Bottom-Left (BL)], $(0.1, 0.9)$ [Top-Left (TL)], $(0.9, 0.1)$ [Bottom-Right (BR)].

Namely, when the weak perturbation is spatially uniform, i.e., $p(x, y, t) = q(t)$, the collective phase is neither advanced nor delayed by the perturbation. It should also be noted that the phase sensitivity function $Z(x, y, \Theta)$ is spatially localized; the amplitudes of the phase sensitivity function $Z(x, y, \Theta)$ with respect to Θ in the top-right and bottom-left corner regions of the system are much larger than in the other regions.

C. Phase synchronization between two weakly coupled Hele-Shaw cells exhibiting oscillatory convection

In this subsection, as in Ref. 15, we consider two weakly coupled Hele-Shaw cells exhibiting oscillatory convection described by the partial differential equation (44). Here, we assume that unperturbed oscillatory Hele-Shaw convection is described by a stable time-periodic solution and that the coupling between the Hele-Shaw cells is sufficiently weak. Under these assumptions, we can theoretically analyze the phase synchronization between the Hele-Shaw cells exhibiting oscillatory convection.

The anti-symmetric component of the phase coupling function calculated using Eqs. (48) and (49) is shown in Fig. 4(a). As can be seen, the phase coupling function describes

in-phase (attractive) coupling, i.e., $d\Gamma_a(\Theta)/d\Theta|_{\Theta=0} < 0$ and $d\Gamma_a(\Theta)/d\Theta|_{\Theta=\pm\pi} > 0$, such that the two Hele-Shaw cells of oscillatory convection will become in-phase synchronized.

Figure 4(b) shows the time evolution of the collective phase difference $|\Theta_1 - \Theta_2|$ between the two Hele-Shaw cells of oscillatory convection, which started from an almost anti-phase state with the coupling parameter $\epsilon = 0.05$. The two Hele-Shaw cells of oscillatory convection eventually became in-phase synchronized, namely, $\Theta_1 = \Theta_2$. Comparing our direct numerical simulation of Eq. (44) to the theory, i.e., $\dot{\Theta} = \epsilon\Gamma_a(\Theta)$, we find perfect agreement between the two.

Similarly, we can also consider phase synchronization between clock-wise convection and counter-clock-wise convection as mentioned in Appendix B.

IV. CONCLUDING REMARKS

We developed a theory for the collective phase description of oscillatory convection in Hele-Shaw cells, by which a system of oscillatory convection can be reduced to a phase oscillator. On the basis of our theory, we analyzed the phase synchronization between two weakly coupled Hele-Shaw cells exhibiting oscillatory convection. The key component of our theory is the phase sensitivity function of the

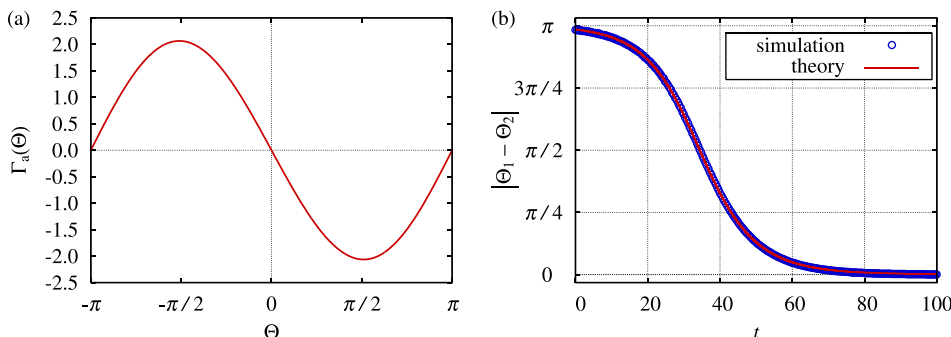


FIG. 4. (a) Anti-symmetric component of the phase coupling function, i.e., $\Gamma_a(\Theta) = \Gamma(\Theta) - \Gamma(-\Theta)$. (b) Time evolution of the collective phase difference, i.e., $|\Theta_1 - \Theta_2|$, with the coupling parameter $\epsilon = 0.05$.

oscillatory Hele-Shaw convection, which quantifies its phase response to weak perturbations applied at each spatial point.

The notion of *collective phase* used in this paper originated from the phase of the collective oscillation emerging from coupled individual phase oscillators.^{17–20} In this paper, as in Ref. 20, the collective phase is associated with temporal translational symmetry breaking in partial differential equations. In general, the phase arises not only from temporal translational symmetry breaking but also from spatial translational symmetry breaking.² In fact, the phase dynamics of spatially periodic structures, based on spatial translational symmetry breaking, have been extensively developed,^{29–32} and the phase dynamics approach to spatially periodic patterns is commonly used for fluid systems^{33–39} (see also Refs. 4 and 5). In addition, the so-called interface dynamics or pulse dynamics of patterns are also essentially based on spatial translational symmetry breaking.^{40–46} In contrast to these studies, our formulation in this paper is based only on temporal translational symmetry breaking. Therefore, the formulation is applicable to oscillatory Hele-Shaw convection, although this system does not possess spatial translational symmetry owing to its boundary conditions. It should also be noted that the treatments of the boundary conditions for the collective phase descriptions, including the detailed analysis of the non-trivial bilinear concomitant (see Appendix A), are newly developed in this paper for the first time, because the nonlinear Fokker-Planck equations studied in Refs. 17–20 satisfy periodic boundary conditions and do not require such treatments.

We also note that the phase variable depends only on time in Eqs. (40) and (47), and that space-dependent phase variables cannot be defined for the oscillatory Hele-Shaw convection. For comparison, consider oscillatory reaction-diffusion systems described by $\partial_t \mathbf{X}(\mathbf{r}, t) = \mathbf{F}(\mathbf{X}) + \hat{D} \nabla^2 \mathbf{X}$, where $\dot{\mathbf{X}} = \mathbf{F}(\mathbf{X})$ represents a limit-cycle oscillator located at each spatial point \mathbf{r} ; an oscillatory reaction-diffusion system can be considered as “coupled oscillators,” so that space-dependent phase variables can be defined, and nonlinear phase diffusion equations, e.g., Burgers-type equations or Kuramoto-Sivashinsky equations, can then be derived by the conventional phase reduction method.² In contrast, the oscillatory Hele-Shaw convection is described by Eq. (1), in which both terms on the right-hand side represent “interactions,” since they involve the spatial gradient. Thus, a system of oscillatory Hele-Shaw convection can not be considered as “coupled oscillators,” so that space-dependent phase variables can not be defined. In general, as mentioned in Ref. 2, even though a fluid system exhibits oscillatory motion, the system can not be considered as “coupled oscillators,” which is in sharp contrast to the oscillatory reaction-diffusion system. The oscillatory Hele-Shaw convection is generated by the whole system, and the oscillation is a limit-cycle solution in the infinite-dimensional state space described genuinely by the partial differential equation. Therefore, only the collective phase description method can be applied, in which the collective phase is assigned to the temporal translational symmetry breaking in the partial differential equation and it depends only on time. As mentioned above, when fluid systems possess spatial translational symmetry, conventional phase dynamics of spatially periodic

structures can be developed, in which the phase variables are space-dependent (see, e.g., Refs. 2, 4, 5, 29, 30, and 39). However, Hele-Shaw cells do not possess spatial translational symmetry owing to the boundary conditions, and so the conventional phase reduction method can not be applied.

Finally, we note the broad applicability of our approach, which is not restricted to the oscillatory Hele-Shaw convection. If we assume that a limit-cycle solution is stable and the perturbations are sufficiently weak, i.e., the perturbed solution is always near the limit-cycle orbit, similarly to ordinary differential equations, the partial differential equations can generally be reduced to phase equations by our approach. There are abundant examples of rhythmic phenomena in nature that can be described by partial differential equations, such as geophysical fluid dynamics,^{12–16} and the phase description approach has the capability to play a central role in such areas.

ACKNOWLEDGMENTS

The authors are grateful to Yoshiaki Kuramoto for valuable discussions. The first author (Y.K.) is grateful to members of both the Earth Evolution Modeling Research Team and the Nonlinear Dynamics and Its Application Research Team at IFREE/JAMSTEC for fruitful comments. The first author (Y.K.) is also grateful for financial support by JSPS KAKENHI Grant No. 25800222. The second author (H.N.) is grateful for financial support by JSPS KAKENHI Grant Nos. 25540108 and 22684020.

APPENDIX A: DERIVATION OF THE ADJOINT OPERATOR

In this appendix, we describe the details of the derivation of the adjoint operator $\mathcal{L}^*(x, y, \Theta)$ given in Eqs. (27) and (28) (see also, e.g., Refs. 47 and 48 for mathematical terms). From Eqs. (22) and (23), the linear operator $\mathcal{L}(x, y, \Theta)$ is given by

$$\begin{aligned} \mathcal{L}(x, y, \Theta)u(x, y, \Theta) = & \frac{\partial^2 u}{\partial x^2} + \frac{\partial^2 u}{\partial y^2} - \frac{\partial \psi_0}{\partial y} \frac{\partial u}{\partial x} \\ & + \frac{\partial \psi_0}{\partial x} \frac{\partial u}{\partial y} + \frac{\partial \psi_u}{\partial x} \left(\frac{\partial X_0}{\partial y} - 1 \right) \\ & - \frac{\partial \psi_u}{\partial y} \frac{\partial X_0}{\partial x} - \Omega \frac{\partial u}{\partial \Theta}. \end{aligned} \quad (\text{A1})$$

By partial integration, each term of the inner product $[[u^*(x, y, \Theta), \mathcal{L}(x, y, \Theta)u(x, y, \Theta)]]$ can be transformed into

$$\begin{aligned} [[u^*, \frac{\partial^2 u}{\partial x^2}]] = & \frac{1}{2\pi} \int_0^{2\pi} d\Theta \int_0^1 dy \left\{ \left[u^* \frac{\partial u}{\partial x} \right]_{x=0}^{x=1} - \left[\frac{\partial u^*}{\partial x} u \right]_{x=0}^{x=1} \right\} \\ & + [[\frac{\partial^2 u^*}{\partial x^2}, u]], \end{aligned} \quad (\text{A2})$$

$$\begin{aligned} [[u^*, \frac{\partial^2 u}{\partial y^2}]] = & \frac{1}{2\pi} \int_0^{2\pi} d\Theta \int_0^1 dx \left\{ \left[u^* \frac{\partial u}{\partial y} \right]_{y=0}^{y=1} - \left[\frac{\partial u^*}{\partial y} u \right]_{y=0}^{y=1} \right\} \\ & + [[\frac{\partial^2 u^*}{\partial y^2}, u]], \end{aligned} \quad (\text{A3})$$

$$\left[\left[u^*, -\frac{\partial \psi_0}{\partial y} \frac{\partial u}{\partial x} \right] \right] = -\frac{1}{2\pi} \int_0^{2\pi} d\Theta \int_0^1 dy \left[u^* \frac{\partial \psi_0}{\partial y} u \right]_{x=0}^{x=1} + \left[\left[\frac{\partial}{\partial x} \left[u^* \frac{\partial \psi_0}{\partial y} \right], u \right] \right], \quad (\text{A4})$$

$$\left[\left[u^*, \frac{\partial \psi_0}{\partial x} \frac{\partial u}{\partial y} \right] \right] = \frac{1}{2\pi} \int_0^{2\pi} d\Theta \int_0^1 dx \left[u^* \frac{\partial \psi_0}{\partial x} u \right]_{y=0}^{y=1} + \left[\left[-\frac{\partial}{\partial y} \left[u^* \frac{\partial \psi_0}{\partial x} \right], u \right] \right], \quad (\text{A5})$$

$$\left[\left[u^*, \frac{\partial \psi_u}{\partial x} \left(\frac{\partial X_0}{\partial y} - 1 \right) \right] \right] = \frac{1}{2\pi} \int_0^{2\pi} d\Theta \int_0^1 dy \left[u^* \left(\frac{\partial X_0}{\partial y} - 1 \right) \psi_u \right]_{x=0}^{x=1} + \left[\left[-\frac{\partial}{\partial x} \left[u^* \left(\frac{\partial X_0}{\partial y} - 1 \right) \right], \psi_u \right] \right], \quad (\text{A6})$$

$$\left[\left[u^*, -\frac{\partial \psi_u}{\partial y} \frac{\partial X_0}{\partial x} \right] \right] = -\frac{1}{2\pi} \int_0^{2\pi} d\Theta \int_0^1 dx \left[u^* \frac{\partial X_0}{\partial x} \psi_u \right]_{y=0}^{y=1} + \left[\left[\frac{\partial}{\partial y} \left[u^* \frac{\partial X_0}{\partial x} \right], \psi_u \right] \right], \quad (\text{A7})$$

$$\left[\left[u^*, -\Omega \frac{\partial u}{\partial \Theta} \right] \right] = -\frac{\Omega}{2\pi} \int_0^1 dx \int_0^1 dy [u^* u]_{\Theta=0}^{\Theta=2\pi} + \left[\left[\Omega \frac{\partial u^*}{\partial \Theta}, u \right] \right]. \quad (\text{A8})$$

Using the Green's function $G(x, y, x', y')$ in Eq. (16), the function $\psi_u(x, y, \Theta)$ given in Eq. (24) can also be written in the following form:

$$\psi_u(x, y, \Theta) = \int_0^1 dx' \int_0^1 dy' G(x, y, x', y') \frac{\partial u(x', y', \Theta)}{\partial x'}. \quad (\text{A9})$$

In Eqs. (A6) and (A7), we perform the following manipulations:

$$\begin{aligned} & \left[\left[-\frac{\partial}{\partial x} \left[u^* \left(\frac{\partial X_0}{\partial y} - 1 \right) \right], \psi_u \right] \right] \\ &= -\frac{1}{2\pi} \int_0^{2\pi} d\Theta \int_0^1 dx \int_0^1 dy \frac{\partial}{\partial x} \left[u^* \left(\frac{\partial X_0}{\partial y} - 1 \right) \right] \psi_u \\ &= -\frac{1}{2\pi} \int_0^{2\pi} d\Theta \int_0^1 dx \int_0^1 dy \int_0^1 dx' \int_0^1 dy' G(x, y, x', y') \\ &\quad \times \frac{\partial u'}{\partial x'} \frac{\partial}{\partial x} \left[u^* \left(\frac{\partial X_0}{\partial y} - 1 \right) \right] \\ &= -\frac{1}{2\pi} \int_0^{2\pi} d\Theta \int_0^1 dx \int_0^1 dy \int_0^1 dx' \int_0^1 dy' G(x', y', x, y) \\ &\quad \times \frac{\partial u}{\partial x} \frac{\partial}{\partial x'} \left[u^{*'} \left(\frac{\partial X'_0}{\partial y'} - 1 \right) \right] \\ &= -\frac{1}{2\pi} \int_0^{2\pi} d\Theta \int_0^1 dx \int_0^1 dy \psi_{u,x}^* \frac{\partial u}{\partial x} \\ &= -\frac{1}{2\pi} \int_0^{2\pi} d\Theta \int_0^1 dy [\psi_{u,x}^* u]_{x=0}^{x=1} + \left[\left[\frac{\partial \psi_{u,x}^*}{\partial x}, u \right] \right], \end{aligned} \quad (\text{A10})$$

and

$$\begin{aligned} & \left[\left[\frac{\partial}{\partial y} \left[u^* \frac{\partial X_0}{\partial x} \right], \psi_u \right] \right] \\ &= \frac{1}{2\pi} \int_0^{2\pi} d\Theta \int_0^1 dx \int_0^1 dy \frac{\partial}{\partial y} \left[u^* \frac{\partial X_0}{\partial x} \right] \psi_u \\ &= \frac{1}{2\pi} \int_0^{2\pi} d\Theta \int_0^1 dx \int_0^1 dy \int_0^1 dx' \int_0^1 dy' G(x, y, x', y') \\ &\quad \times \frac{\partial u'}{\partial x'} \frac{\partial}{\partial y} \left[u^* \frac{\partial X_0}{\partial x} \right] \\ &= \frac{1}{2\pi} \int_0^{2\pi} d\Theta \int_0^1 dx \int_0^1 dy \int_0^1 dx' \int_0^1 dy' G(x', y', x, y) \\ &\quad \times \frac{\partial u}{\partial x} \frac{\partial}{\partial y'} \left[u^{*'} \frac{\partial X'_0}{\partial x'} \right] \\ &= \frac{1}{2\pi} \int_0^{2\pi} d\Theta \int_0^1 dx \int_0^1 dy \psi_{u,y}^* \frac{\partial u}{\partial x} \\ &= \frac{1}{2\pi} \int_0^{2\pi} d\Theta \int_0^1 dy [\psi_{u,y}^* u]_{x=0}^{x=1} + \left[\left[-\frac{\partial \psi_{u,y}^*}{\partial x}, u \right] \right], \end{aligned} \quad (\text{A11})$$

where we used the following abbreviations:

$$X'_0 = X_0(x', y', \Theta), \quad u' = u(x', y', \Theta), \quad u^{*'} = u^*(x', y', \Theta), \quad (\text{A12})$$

and defined the following functions:

$$\begin{aligned} \psi_{u,x}^*(x, y, \Theta) &= \int_0^1 dx' \int_0^1 dy' G(x', y', x, y) \frac{\partial}{\partial x'} \\ &\quad \times \left[u^*(x', y', \Theta) \left(\frac{\partial X_0(x', y', \Theta)}{\partial y'} - 1 \right) \right], \end{aligned} \quad (\text{A13})$$

$$\begin{aligned} \psi_{u,y}^*(x, y, \Theta) &= \int_0^1 dx' \int_0^1 dy' G(x', y', x, y) \frac{\partial}{\partial y'} \\ &\quad \times \left[u^*(x', y', \Theta) \frac{\partial X_0(x', y', \Theta)}{\partial x'} \right]. \end{aligned} \quad (\text{A14})$$

Here, we note that Eqs. (29) and (30) can be derived by applying the Laplacian to Eqs. (A13) and (A14), respectively. In this way, the adjoint operator $\mathcal{L}^*(x, y, \Theta)$, defined in Eq. (26), is obtained as

$$\begin{aligned} \mathcal{L}^*(x, y, \Theta) u^*(x, y, \Theta) &= \frac{\partial^2 u^*}{\partial x^2} + \frac{\partial^2 u^*}{\partial y^2} + \frac{\partial}{\partial x} \left[u^* \frac{\partial \psi_0}{\partial y} \right] \\ &\quad - \frac{\partial}{\partial y} \left[u^* \frac{\partial \psi_0}{\partial x} \right] + \frac{\partial \psi_{u,x}^*}{\partial x} \\ &\quad - \frac{\partial \psi_{u,y}^*}{\partial x} + \Omega \frac{\partial u^*}{\partial \Theta}. \end{aligned} \quad (\text{A15})$$

In addition, the adjoint boundary conditions are given by

$$\frac{\partial u^*(x, y, \Theta)}{\partial x} \Big|_{x=0} = \frac{\partial u^*(x, y, \Theta)}{\partial x} \Big|_{x=1} = 0, \quad (\text{A16})$$

$$u^*(x, y, \Theta)|_{y=0} = u^*(x, y, \Theta)|_{y=1} = 0, \quad (\text{A17})$$

which represent the Neumann zero boundary condition on x and the Dirichlet zero boundary condition on y . In fact, under these adjoint boundary conditions, the bilinear concomitant $\mathcal{S}[u^*(x, y, \Theta), u(x, y, \Theta)] = \llbracket u^*(x, y, \Theta), \mathcal{L}(x, y, \Theta)u(x, y, \Theta) \rrbracket - \llbracket \mathcal{L}^*(x, y, \Theta)u^*(x, y, \Theta), u(x, y, \Theta) \rrbracket$ becomes zero, i.e.,

$$\begin{aligned} \mathcal{S}[u^*(x, y, \Theta), u(x, y, \Theta)] = & + \frac{1}{2\pi} \int_0^{2\pi} d\Theta \int_0^1 dy \left[u^* \frac{\partial u}{\partial x} \right]_{x=0}^{x=1} - \frac{1}{2\pi} \int_0^{2\pi} d\Theta \int_0^1 dy \left[\frac{\partial u^*}{\partial x} u \right]_{x=0}^{x=1} + \frac{1}{2\pi} \int_0^{2\pi} d\Theta \int_0^1 dx \left[u^* \frac{\partial u}{\partial y} \right]_{y=0}^{y=1} \\ & - \frac{1}{2\pi} \int_0^{2\pi} d\Theta \int_0^1 dx \left[\frac{\partial u^*}{\partial y} u \right]_{y=0}^{y=1} - \frac{1}{2\pi} \int_0^{2\pi} d\Theta \int_0^1 dy \left[u^* \frac{\partial \psi_0}{\partial y} u \right]_{x=0}^{x=1} \\ & + \frac{1}{2\pi} \int_0^{2\pi} d\Theta \int_0^1 dx \left[u^* \frac{\partial \psi_0}{\partial x} u \right]_{y=0}^{y=1} + \frac{1}{2\pi} \int_0^{2\pi} d\Theta \int_0^1 dy \left[u^* \left(\frac{\partial X_0}{\partial y} - 1 \right) \psi_u \right]_{x=0}^{x=1} \\ & - \frac{1}{2\pi} \int_0^{2\pi} d\Theta \int_0^1 dx \left[u^* \frac{\partial X_0}{\partial x} \psi_u \right]_{y=0}^{y=1} - \frac{1}{2\pi} \int_0^{2\pi} d\Theta \int_0^1 dy [\psi_{u,x}^* u]_{x=0}^{x=1} \\ & + \frac{1}{2\pi} \int_0^{2\pi} d\Theta \int_0^1 dy [\psi_{u,y}^* u]_{x=0}^{x=1} - \frac{\Omega}{2\pi} \int_0^1 dx \int_0^1 dy [u^* u]_{\Theta=0}^{\Theta=2\pi} = 0. \end{aligned} \quad (\text{A18})$$

Each term of the bilinear concomitant $\mathcal{S}[u^*(x, y, \Theta), u(x, y, \Theta)]$ vanishes for the following reasons: the first and second terms become zero owing to the Neumann zero boundary condition on x for u and u^* , respectively; the third and fourth terms, the Dirichlet zero boundary condition on y for u^* and u , respectively; the fifth to tenth terms, the Dirichlet zero boundary condition on both x and y for ψ_0 , ψ_u , $\psi_{u,x}^*$, and $\psi_{u,y}^*$; the last term, the 2π -periodicity with respect to Θ for both u and u^* .

APPENDIX B: PHASE SYNCHRONIZATION BETWEEN CLOCK-WISE CONVECTION AND COUNTER-CLOCK-WISE CONVECTION

In this appendix, we consider a supplementary problem for Sec. III C. From the reflection symmetry in x , the Hele-Shaw cell exhibits clock-wise convection as well as the counter-clock-wise convection shown in Fig. 2. Phase synchronization between the clock-wise convection and counter-clock-wise convection can be considered as follows:

$$\begin{aligned} \frac{\partial}{\partial t} \tilde{X}_\sigma(x, y, t) = & \nabla^2 \tilde{X}_\sigma + J(\tilde{\psi}_\sigma, \tilde{X}_\sigma) - \frac{\partial \tilde{\psi}_\sigma}{\partial x} \\ & + \epsilon [\tilde{X}_\tau(x, y, t) - \tilde{X}_\sigma(x, y, t)], \end{aligned} \quad (\text{B1})$$

for $(\sigma, \tau) = (1, 2)$ or $(2, 1)$, where \tilde{X}_1 and $\tilde{\psi}_1$ correspond to the clock-wise convection, and \tilde{X}_2 and $\tilde{\psi}_2$ correspond to the counter-clock-wise convection. Here, from the reflection symmetry in x , this problem is equivalent to

$$\begin{aligned} \frac{\partial}{\partial t} X_\sigma(x, y, t) = & \nabla^2 X_\sigma + J(\psi_\sigma, X_\sigma) - \frac{\partial \psi_\sigma}{\partial x} \\ & + \epsilon [X_\tau(1 - x, y, t) - X_\sigma(x, y, t)], \end{aligned} \quad (\text{B2})$$

for $(\sigma, \tau) = (1, 2)$ or $(2, 1)$, where both systems exhibit counter-clock-wise convection. The only difference between Eqs. (44) and Eq. (B2) is the x -dependence of X_τ , i.e., $X_\tau(x, y, t)$ in Eq. (44) and $X_\tau(1 - x, y, t)$ in Eq. (B2). Therefore, a theory for the collective phase description of the system

described by Eq. (B2) can be developed in the same way.⁵⁵ As in Sec. III C, the theory indicates in-phase synchronization, which is confirmed by direct numerical simulations of Eq. (B1) or Eq. (B2).

¹A. T. Winfree, *The Geometry of Biological Time* (Springer, New York, 1980; Springer, Second Edition, New York, 2001).

²Y. Kuramoto, *Chemical Oscillations, Waves, and Turbulence* (Springer, New York, 1984; Dover, New York, 2003).

³S. H. Strogatz, *Sync: How Order Emerges from Chaos in the Universe, Nature, and Daily Life* (Hyperion Books, New York, 2003).

⁴M. C. Cross and P. C. Hohenberg, *Rev. Mod. Phys.* **65**, 851 (1993).

⁵M. C. Cross and H. Greenside, *Pattern Formation and Dynamics in Nonequilibrium Systems* (Cambridge University Press, Cambridge, 2009).

⁶A. Pikovsky, M. Rosenblum, and J. Kurths, *Synchronization: A Universal Concept in Nonlinear Sciences* (Cambridge University Press, Cambridge, 2001).

⁷S. Boccaletti, J. Kurths, G. Osipov, D. L. Valladares, and C. S. Zhou, *Phys. Rep.* **366**, 1 (2002).

⁸S. C. Manrubia, A. S. Mikhailov, and D. H. Zanette, *Emergence of Dynamical Order: Synchronization Phenomena in Complex Systems* (World Scientific, Singapore, 2004).

⁹A. S. Mikhailov and K. Showalter, *Phys. Rep.* **425**, 79 (2006).

¹⁰M. Hildebrand, J. Cui, E. Mihaliuk, J. Wang, and K. Showalter, *Phys. Rev. E* **68**, 026205 (2003).

¹¹T. Yanagita, H. Suetani, and K. Aihara, *Phys. Rev. E* **78**, 056208 (2008).

¹²F. J. R. Eccles, P. L. Read, A. A. Castrejón-Pita, and T. W. N. Haine, *Phys. Rev. E* **79**, 015202(R) (2009).

¹³A. A. Castrejón-Pita and P. L. Read, *Phys. Rev. Lett.* **104**, 204501 (2010).

¹⁴G. S. Duane and J. J. Tribbia, *Phys. Rev. Lett.* **86**, 4298 (2001).

¹⁵A. Bernardini, J. Bragard, and H. Mancini, *Math. Biosci. Eng.* **1**, 339 (2004); A. Bernardini, "Synchronization between two Hele-Shaw cells," Ph.D. thesis, University of Navarra (2005).

¹⁶D. A. Nield and A. Bejan, *Convection in Porous Media*, 3rd ed. (Springer, New York, 2006).

¹⁷Y. Kawamura, H. Nakao, and Y. Kuramoto, *Phys. Rev. E* **75**, 036209 (2007); e-print arXiv:nlin/0702042.

¹⁸Y. Kawamura, H. Nakao, K. Arai, H. Kori, and Y. Kuramoto, *Phys. Rev. Lett.* **101**, 024101 (2008); e-print arXiv:0807.1285.

¹⁹Y. Kawamura, H. Nakao, K. Arai, H. Kori, and Y. Kuramoto, *Chaos* **20**, 043109 (2010); e-print arXiv:1007.4382.

²⁰Y. Kawamura, H. Nakao, and Y. Kuramoto, *Phys. Rev. E* **84**, 046211 (2011); e-print arXiv:1110.0914.

²¹H. Nakao, T. Yanagita, and Y. Kawamura, *Procedia IUTAM* **5**, 227 (2012).

²²F. C. Hoppensteadt and E. M. Izhikevich, *Weakly Connected Neural Networks* (Springer, New York, 1997).

- ²³E. M. Izhikevich, *Dynamical Systems in Neuroscience: The Geometry of Excitability and Bursting* (MIT Press, Cambridge, MA, 2007).
- ²⁴G. B. Ermentrout and D. H. Terman, *Mathematical Foundations of Neuroscience* (Springer, New York, 2010).
- ²⁵G. B. Ermentrout, *Neural Comput.* **8**, 979 (1996).
- ²⁶E. Brown, J. Moehlis, and P. Holmes, *Neural Comput.* **16**, 673 (2004).
- ²⁷B. Fornberg, *A Practical Guide to Pseudospectral Methods* (Cambridge University Press, Cambridge, 1998).
- ²⁸S. Takehiro, M. Odaka, K. Ishioka, M. Ishiwatari, and Y.-Y. Hayashi, "SPMODEL: A Series of Hierarchical Spectral Models for Geophysical Fluid Dynamics," see <http://www.nagare.or.jp/mm/2006/spmodel/> for Nagare Multimedia (2006); S. Takehiro, Y. Sasaki, Y. Morikawa, K. Ishioka, M. Odaka, Y. O. Takahashi, S. Nishizawa, K. Nakajima, M. Ishiwatari, and Y.-Y. Hayashi, and SPMODEL Development Group, "Hierarchical Spectral Models for Geophysical Fluid Dynamics (SPMODEL)," see <http://www.gfd-dennou.org/library/spmodel/> for GFD Dennou Club (2011).
- ²⁹Y. Kuramoto, *Prog. Theor. Phys.* **71**, 1182 (1984).
- ³⁰Y. Kuramoto, *Prog. Theor. Phys.* **99**, 244 (1989).
- ³¹T. Ohta and K. Kawasaki, *Physica D* **27**, 21 (1987).
- ³²S. Sasa, *Physica D* **108**, 45 (1997).
- ³³Y. Pomeau and P. Manneville, *J. Phys. Lett.* **40**, 609 (1979).
- ³⁴M. C. Cross, *Phys. Rev. A* **27**, 490 (1983).
- ³⁵M. C. Cross and A. C. Newell, *Physica D* **10**, 299 (1984).
- ³⁶H. R. Brand and M. C. Cross, *Phys. Rev. A* **27**, 1237 (1983).
- ³⁷H. R. Brand, *Prog. Theor. Phys.* **71**, 1096 (1984).
- ³⁸S. Fauve, E. W. Bolton, and M. E. Brachet, *Physica D* **29**, 202 (1987).
- ³⁹P. Manneville, *Dissipative Structures and Weak Turbulence* (Academic Press, New York, 1990).
- ⁴⁰S. Ei and T. Ohta, *Phys. Rev. E* **50**, 4672 (1994).
- ⁴¹S. Ei, M. Mimura, and M. Nagayama, *Physica D* **165**, 176 (2002).
- ⁴²Z. P. Kilpatrick and G. B. Ermentrout, *Phys. Rev. E* **85**, 021910 (2012).
- ⁴³J. Löber, M. Bär, and H. Engel, *Phys. Rev. E* **86**, 066210 (2012).
- ⁴⁴I. V. Biktasheva, D. Barkley, V. N. Biktashev, G. V. Boryugov, and A. J. Foulkes, *Phys. Rev. E* **79**, 056702 (2009).
- ⁴⁵I. V. Biktasheva, A. J. Foulkes, D. Barkley, and V. N. Biktashev, *Phys. Rev. E* **81**, 066202 (2010).
- ⁴⁶V. N. Biktashev, D. Barkley, and I. V. Biktasheva, *Phys. Rev. Lett.* **104**, 058302 (2010).
- ⁴⁷D. Zwillinger, *Handbook of Differential Equations*, 3rd ed. (Academic Press, New York, 1998).
- ⁴⁸J. P. Keener, *Principles of Applied Mathematics: Transformation and Approximation*, 2nd ed. (Perseus, Cambridge, MA, 2000).
- ⁴⁹In reaction-diffusion systems, for example, synchronization between two locally coupled domains of excitable media exhibiting spiral wave behavior using the photosensitive Belousov-Zhabotinsky reaction has been investigated in Ref. 10, and numerical analysis of the synchronized pulses in laterally coupled excitable fibers using the spatially one-dimensional FitzHugh-Nagumo equations has been performed in Ref. 11.
- ⁵⁰This theory can be considered as a phase reduction method for limit-cycle solutions in infinite-dimensional dynamical systems. Using a similar idea of phase reduction, we recently developed a theory for the collective phase description of globally coupled noisy dynamical elements exhibiting macroscopic oscillations in Refs. 17–20; the theory reduces the nonlinear Fokker-Planck equation (a partial integro-differential equation) to the collective phase equation (an ordinary differential equation). In particular, in Ref. 20, we considered the nonlinear Fokker-Planck equation, which does not possess spatial translational symmetry, describing globally coupled noisy active rotators. A similar formulation for stable time-periodic solutions to reaction-diffusion systems has also been developed in Ref. 21.
- ⁵¹The dependence of the convection in the Hele-Shaw cell on the Rayleigh number is well known, and the existence of stable time-periodic solutions to Eq. (11) is also well established (see Ref. 15 and also references therein).
- ⁵²Our formulation is applicable to any coupling form, e.g., asymmetric, nonlinear, spatially nonlocal, or spatially partial coupling, as long as the coupling intensity is sufficiently weak.
- ⁵³For completeness, we briefly summarize the Hele-Shaw convection (see Ref. 15 and also references therein for details). The critical Rayleigh number for the onset of convection is $Ra = 4\pi^2$. The convection is single-cellular convection, which rotates clock-wise or counter-clock-wise depending on the initial condition. As the Rayleigh number Ra is increased, the single-cellular convection exhibits the following dynamics:¹⁵ stationary (39.5–386.4); periodic (386.4–505); quasi-periodic (505–560); periodic (560–950); quasi-periodic (950–1200); chaotic (1200).
- ⁵⁴It should be noted that this property comes from the symmetry of the time-periodic solution under the simulation conditions performed in this paper. Our formulation itself is applicable to any functional form of the time-periodic solution.
- ⁵⁵Our formulation is applicable to two completely different systems of oscillatory convection, as long as their frequencies are near-resonant and their coupling is sufficiently weak. We can then determine whether the phase difference between the two systems exhibiting oscillatory convection is constant. However, the value of the phase difference itself is meaningful only when the two systems of oscillatory convection are near-identical. This fact is common to the conventional phase reduction method for ordinary limit-cycle oscillators (Ref. 2). From this point of view, phase synchronization between clock-wise convection and counter-clock-wise convection should be analyzed using Eq. (B2) rather than Eq. (B1), as is actually done.